

Date:	
Project Name:	
Sku #:	

Finish

Optical

- Powder Coated Matte White

- Extruded acrylic diffusers efficiently deliver light in a

volumetric distribution.

Installation/Mounting

- Flange Mount Kit

LeGrand: RH4FBL3PTC

Warranty

- 5 Year Warranty

more information.

See warranty documentation for

Hubbel: LHDIRS3N

- Recessed Mount [Standard]

Wave[™] Troffer Wattage & CCT Selectable Troffer



APPLICATIONS

Commercial, Retail, Institution, and Hospitality

FEATURES

Construction

- The reflector is finished with a glare reducing matte white paint for improved aesthetics and increased light diffusion.
- End plates contain easy-to-position integral T-bar clips for securely attaching the
- luminaire to the T-grid.
- Steel Housing

Electrical & Technical

- Input Voltage: 100-277V
- Input Frequency: 50/60Hz
- Projected L70 > 50,000 hrs
- PF: >0.9 - CRI: >80
- THD: <20%
- CCT Selectable: 3500K/4000K/5000K
- Field Adjustable Lumen Output
- Operating Temp.: -40°F~122°F
- 0-10V Dimming
- 8W Emergency Battery Backup [Option]
- 15W Emergency Inverter [Option]
- 10W Bodine Inverter [Option]

Dimmer Compatibility List:

Leviton: IP710-DLZ , DS710 Lutron: DVSTV-WH, MS-Z101 Eaton: WBSD-010SLD

Controls

- 0-10V Dimming

Lumen Output

• 1'x4': 24W (3,120lm)/30W (3,900lm)/36W (4,680lm)

8824-FMK (2x4 Flange Mount Kit)

- 2'x2': 24W (3,120lm)/30W (3,900lm)/36W (4,680lm)
- 2'x4': 24W (3,120lm)/36W (4,680lm)/45W (5,850lm)

Not all products are qualified on the DLC* QPL. To view our DLC* qualified products, please consult the DLC* Qualified Products List at www.

designlights.org/gpl



EXAMPLE: WT-22-W-C-U

ELIS10CDF (Bodine 10W Inverter) TGS-15W-INT (EM Inverter 15W) T-BR-EM (T-Bar Bracket for EM Backup)


WT	SOLD IN 4-	PACKS ONLY		
Series	Size	Wattage	ССТ	Input Voltage
WT	14 - 1'x4' 22 - 2'x2'	W - 24W/30W/36W	C - 3500K/4000K/5000K	U - 100-277V
	24 - 2'x4'	W - 24W/36W/45W		
			Flange Mount Kit	Accessories
			8822-FMK (2x2 Flange Mount Kit)	EM (8W Emergency Battery Backup)

www.trulygreensolutions.com 06192024

ORDERING INFORMATION

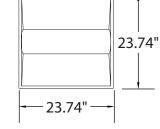


DIMENSIONS

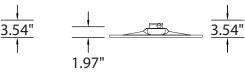


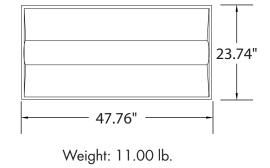
Weight: 6.00 lb.

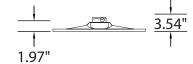
1.97"



Weight: 6.00 lb.







LUMEN OUTPUT

SKU	Size (LxW)	Wattage (W)	Delivered Lumens (lm)	Efficacy (lm/W)	Delivered Lumens (lm)	Efficacy (Im/W)	Delivered Lumens (lm)	Efficacy (lm/W)
WT-14-W-C-U	1'x4'	24/30/36	3120 (24W)	130	3900 (30W)	130	4680 (36W)	130
WT-22-W-C-U	2'x2'	24/30/36	3120 (24W)	130	3900 (30W)	130	4680 (36W)	130
WT-24-W-C-U	2'x4'	24/36/45	3120 (24W)	130	4680 (36W)	130	5850 (45W)	130

ACCESSORIES



Recessed Mounted Integral Clips [T-bar] (Standard)



Flange Mount Kit 2'x2', 2'x4' (Option) [8822-FMK] [8824-FMK]



Emergency Battery Backup 8W (Option) [EM]



Bodine Inverter 10W (Option) [ELIS10CDF]



Emergency Inverter 15W (Option) [TGS-15W-INT]

T-Bar Emergency Battery Bracket (Option) [T-BR-EM]