

SKU#:	PROJECT NAME:	DATE:



Downlight Retrofit Square CCT Selectable Downlight Retrofit

DESCRIPTION

The Downlight Retrofit Square CCT Selectable is a retrofit downlight that will replace most existing recessed can lights. The conversion is as easy as installing a light bulb. The unique feature of the Downlight Retrofit Square CCT Selectable is the ability to be field adjustable up to 5 CCT to accommodate any environments, which is ideal for residential and commercial projects, such as multi-family residences, retail shops, and offices.

APPLICATIONS

Hospitality, Airports, Schools, Offices, Government Facilities, Residential



Electrical

Input Voltage: 120VAC

Installation/ Mounting

Controls/Dimming

TRIAC Dimming

Friction Clip Mount (4" Retrofit Downlight)

Torsion Clip Mount (6" Retrofit Downlight)

Field-Adjustable CCT Switchable Between:

2700K, 3000K, 3500K 4000K, 5000K.







Downlight Retrofit Square CCT Selectable

4", 11W (750 lm) 6", 14W (1,100 lm)





TITLE 24 Compliant



Wet Location Rated



5 CCT Switchable

FEATURES Construction

Die-cast aluminum housing and PC lens.

Optical System

Glare controlling lens for comfortable light distribution. Provides a 110° beam angle.

Warranty

5 Year Warranty.

See warranty documentation for more information.



Remodel and **New Construction** Housing Available

4" and 6" Remodel Housing available. See details on page. 3 4" and 6" New Construction Housing available. See details on page. 3

TRIAC Phase/TRIAC Dimming

Ordering Information

EXAMPLE: DRSC-0411-CC

Series	Size/Wattage	ССТ	
DRSC	0411 - 4"/11W 0614 - 6"/14W	CC - CCT Selectable (2700K/	3000K/3500K/4000K/5000K)

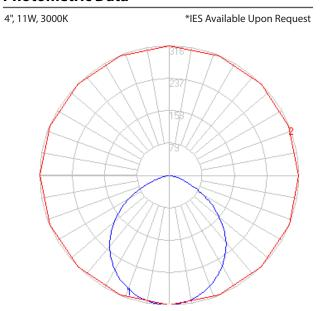
TGS-408-SH (4" New Construction Housing) TGS-408-SH-RM (4" Remodel Housing) TGS-608-SH-RM (6" Remodel Housing) TGS-608-SH (6" New Construction Housing)

Specifications and Dimensions subject to change without notice.

Performance Information

Input Voltage	120VAC
Input Frequency	60Hz
Wattage	See Performance Table
Delivered Lumens	See Performance Table
System Efficacy	See Performance Table
CRI	>90
Available CCT	2700K, 3000K, 3500K, 4000K, 5000K
Projected L70	50,000+ hours
Power Factor	>0.9
THD	<20%
Dimming	TRIAC Dimming
Operating Temp.	-4°~104°F
IP Rating	Wet Location Rated

Photometric Data

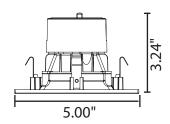


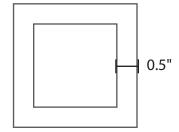
Performance Table

		3000K		
SKU	Wattage (W)	Delivered Lumens (lm)	System Efficacy (lm/W)	
DRSC-S-0411-CC	11	750	68	
DRSC-S-0614-CC	14	1100	78	

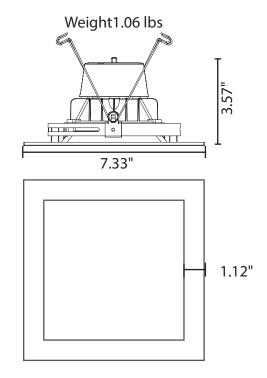
Product Dimensions

4" Weight: 0.59 lbs

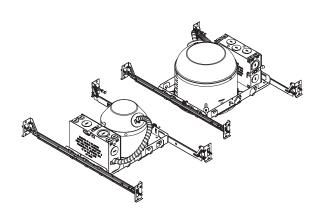




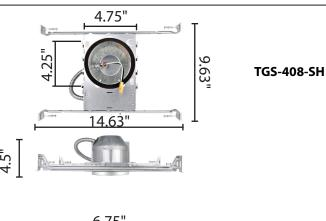
6"



Accessories

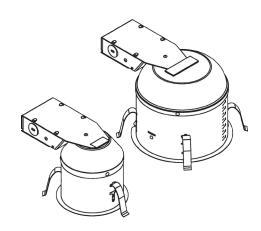


4", 6"
New Construction Housing
[IC RATED]
(Option)
[TGS-408-SH, TGS-608-SH]

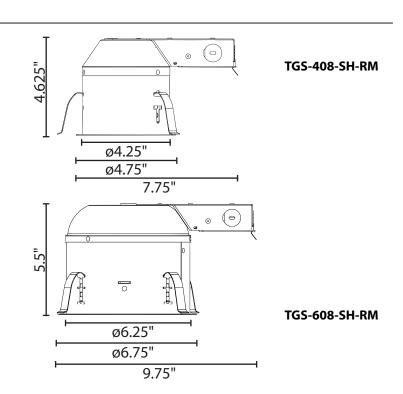




TGS-608-SH



4", 6"
Remodel Housing
[IC RATED]
(Option)
[TGS-408-SH-RM]



Dimmer Compatibility List

Recommended dimmers

Lutron	Leviton	EATON	
DVCL-153PR-WH	R62-06674-P0W	SAL06P-LA-K	
CTCL-153PDH-WH	R12-06672-4LW		
TGCL-153PH-WH	R50-IPL06-10M		
P-PKG1W-WH-R			