ThinkTek™ Mini RW



IMPORTANT SAFETY INFORMATION

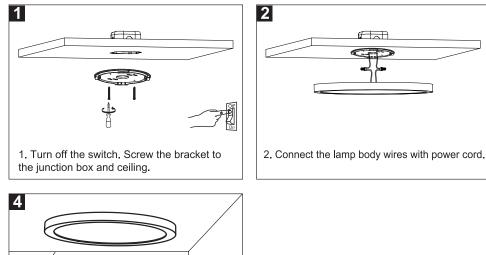
1. WARNING: RISK OF SHOCK Electrical current can cause painful shock or serious injury unless handled properly.

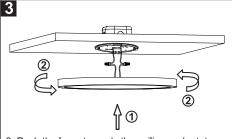
- For your safety, always remember to:
- A. Turn off the power supply at the fuse or circuit breaker box before installing the fixture.
- B. Ground the fixture to avoid potential electrical shocks and to ensure reliable start.
- C. Double-check all connections are tight and correctly connected.
- This fixture is designed for use in a circuit protected by a fuse or circuit breaker. This product must be installed in accordance with applicable manufacturer installation instructions. Installation must be performed only by a licensed electrician in accordance with National Electrical Code (NEC) and local electical codes.
- 3. WARNING: RISK OF CUTS Some metal parts in the fixture may have sharpe edges. To prevent cuts and scrapes, wear gloves when handling the parts.

Product Specifications

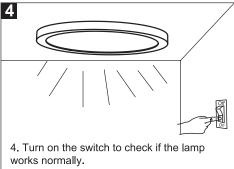
Wattage (W)	Voltage (V)	Rated Input Frequency (Hz)	Beam Angle (°)	Dimension (DxH)
10W	AC120-277V	50/60Hz	120	8 x 0.95 inch
15W				12 x 0.95 inch

Surface Mounted Installation





3. Push the lamp towards the ceiling and rotate the lamp to make the mounting plate and the lamp body fixed tightly.



<u>Warranty:</u>

36,000 hours warranty



dimmers

trulygreensolutions.com