| SKU#: PROJECT NAME: | DATE: |
|---------------------|-------|
|---------------------|-------|

## **Cylinder Lighting Single Side Wall Mount Square**

# **Architectural**

### **DESCRIPTION**

The Cylinder Lighting Single Side Wall Mount Square architectural luminaire provides a downward illumination while creating a modern design to any location. The luminaire is available in four different sizes and a wide range of color temperatures in 2700K, 3000K, 3500K, 4000K, and 5000K to accommodate any lighting requirements, ideally suited for commercial, residential, or hospitality environment.

## APPLICATIONS

Residential, Hospitality, Retail, Hospital, Institutional, Office, Airport









#### Cylinder Lighting Single Side Wall Mount Square

4", 18W (1,260 lm)

5", 25W (1,750 lm)

6", 36W (2,520 lm)

8", 43W (3,010 lm)

Projected L70: 50,000 hours System Efficacy: 70 LpW 0-10V Dimming







0-10V Dimming



Wet Location









120-277VAC



Rated

# **FEATURES**

Construction

Die-Cast aluminum housing with durable finish. Aluminum extruded heat sink design.

**Optical System** 

Tempered Glass Lens.

Warranty

5 Year Warranty.

See warranty documentation for more information.

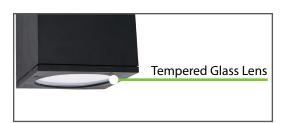
Wall Mounted

Installation/ Mounting

Input voltage: 120-277VAC

Electrical

Controls/Dimming 0-10V Dimming





# **Ordering Information**

### FYAMDI F. CSWS\_0418\_40\_RK

| LARMI LL. CSW3-0-10-40-DK |  |  |  |  |  |
|---------------------------|--|--|--|--|--|
| Series                    | Trim Size and Wattage  | ССТ  | Finish   |  |  |
| CSWS                      | 0418 - 4", 18W<br>0525 - 5", 25W<br>0636 - 6", 36W<br>0843 - 8", 43W | 27 - 2700K<br>30 - 3000K<br>35 - 3500K<br>40 - 4000K<br>50 - 5000K | BK - Black (Standard)<br>*WH - White<br>*BZ - Bronze<br>*SN - Satin Nickel |  |  |

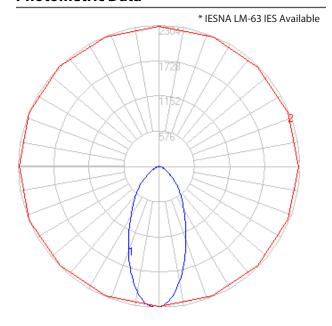
Specifications and Dimensions subject to change without notice.

\*MOQ and longer lead times may apply, please contact customer service for more information.

# **Performance Information**

| Input Voltage    | 120-277VAC                        |
|------------------|-----------------------------------|
| Input Frequency  | 60Hz                              |
| Wattage          | See Performance Table             |
| Delivered Lumens | See Performance Table             |
| System Efficacy  | See Performance Table             |
| CRI              | >80                               |
| Available CCT    | 2700K, 3000K, 3500K, 4000K, 5000K |
| Projected L70    | 50,000 hours                      |
| Power Factor     | >0.9                              |
| THD              | <20%                              |
| Dimming          | 0-10V Dimming                     |
| Operating Temp.  | -4°~113°F                         |
| IP Rating        | Wet Location Rated                |

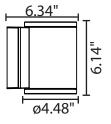
# **Photometric Data**



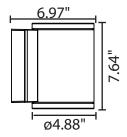
# **Performance Table**

|                 |                     |                | 3000K                       |                           |  |
|-----------------|---------------------|----------------|-----------------------------|---------------------------|--|
| SKU             | Trim Size<br>(Inch) | Wattage<br>(W) | Delivered<br>Lumens<br>(lm) | System Efficacy<br>(lm/W) |  |
| CSWS-0418-30-XX | 4                   | 18             | 1260                        | 70                        |  |
| CSWS-0525-30-XX | 5                   | 25             | 1750                        | 70                        |  |
| CSWS-0636-30-XX | 6                   | 36             | 2520                        | 70                        |  |
| CSWS-0843-30-XX | 8                   | 43             | 3010                        | 70                        |  |

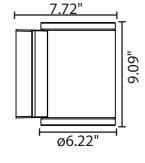
## **Product Dimensions**



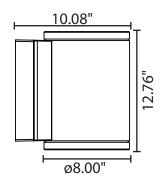
Weight: 3.09 lbs



Weight:3.75 lbs



Weight: 5.73 lbs



Weight: 9.48 lbs